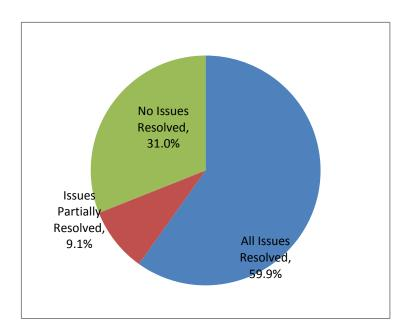
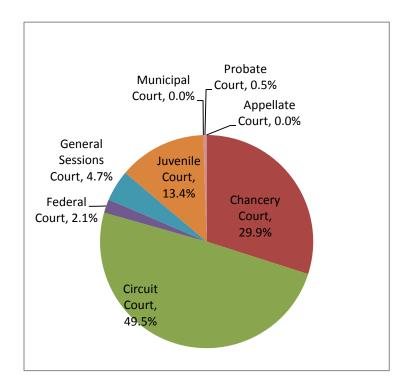
Issues Resolved	%	No. of Mediations
All Issues Resolved	59.9%	874
Issues Partially Resolved	9.1%	133
No Issues Resolved	31.0%	453
Total		1460



Updated: 1	10/7/2016
------------	-----------

Court Type	%	No. of Mediations
Appellate Court	0.0%	0
Chancery Court	29.9%	437
Circuit Court	49.5%	722
Federal Court	2.1%	30
General Sessions Court	4.7%	69
Juvenile Court	13.4%	195
Municipal Court	0.0%	0
Probate Court	0.5%	7
Total		1460



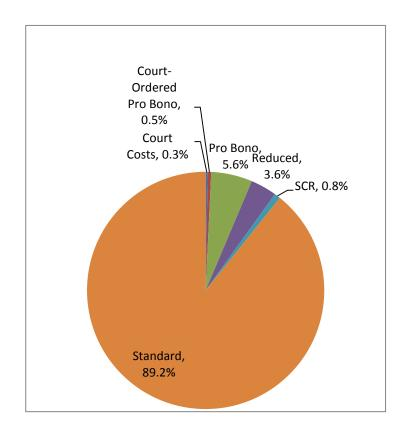
Disputs Turns	0/	No of Madiations
Dispute Type	%	No. of Mediations
Adoption/Surrender	0.0%	0
Appeal from Administrative Hearing	0.0%	0
Conservatorship/Guardianship	0.2%	3
Contract/Debt/Specific Performance	4.0%	59
Damages/Torts Other Than Personal Injury	1.2%	18
Domestic Relations - Child Custody/Visitation Only	18.5%	270
Domestic Relations - Child Support Only	0.3%	5
Domestic Relations - Divorce with Children	21.3%	311
Domestic Relations - Divorce without Children	9.9%	144
Domestic Relations - Post Divorce Issue	8.9%	130
Juvenile Appeal	0.3%	4
Landlord/Tenant	1.3%	19
Legitimation/Paternity	0.5%	7
Medical Malpractice	1.8%	27
Other	6.0%	88
Personal Injury	22.7%	331
Probate/Trust	0.5%	7
Product Liability	0.2%	3
Real Property	1.1%	16
Workers Compensation	0.5%	7
Wrongful Death	0.8%	11
Total		1460

		No. of			No. of			No. of
County	%	Mediations	County	%	Mediations	County	%	Mediations
Anderson	2.1%	30	Hamilton	6.9%	100	Morgan	0.4%	6
Bedford	0.5%	7	Hancock	0.1%	1	Obion	0.3%	5
Benton	0.3%	4	Hardeman	0.2%	3	Overton	0.3%	5
Bledsoe	0.3%	5	Hardin	0.4%	6	Perry	0.1%	1
Blount	1.8%	26	Hawkins	1.1%	16	Pickett	0.1%	1
Bradley	0.3%	5	Haywood	0.0%	0	Polk	0.0%	0
Campbell	0.4%	6	Henderson	0.7%	10	Pre-Suit	2.4%	35
Cannon	0.2%	3	Henry	0.5%	7	Putnam	2.1%	31
Carroll	0.1%	1	Hickman	0.3%	5	Rhea	0.3%	5
Carter	0.9%	13	Houston	0.1%	2	Roane	0.8%	12
Cheatham	0.5%	7	Humphreys	0.4%	6	Robertson	1.2%	18
Chester	0.2%	3	Jackson	0.3%	4	Rutherford	2.0%	29
Claiborne	0.0%	0	Jefferson	1.1%	16	Scott	0.2%	3
Clay	0.2%	3	Johnson	0.2%	3	Sequatchie	0.2%	3
Cocke	0.8%	11	Knox	9.6%	139	Sevier	1.2%	18
Coffee	0.1%	2	Lake	0.2%	3	Shelby	10.6%	154
Crockett	0.0%	0	Lauderdale	0.1%	2	Smith	0.2%	3
Cumberland	0.9%	13	Lawrence	0.7%	10	Stewart	0.2%	3
Davidson	15.6%	226	Lewis	0.0%	0	Sullivan	2.6%	38
DeKalb	0.1%	1	Lincoln	0.1%	2	Sumner	2.3%	34
Decatur	0.1%	1	Loudon	1.0%	14	Tipton	0.6%	8
Dickson	0.9%	13	Macon	0.0%	0	Trousdale	0.1%	2
Dyer	0.8%	12	Madison	1.9%	28	Unicoi	0.1%	1
Fayette	0.6%	8	Marion	0.5%	7	Union	0.0%	0
Fentress	0.1%	1	Marshall	0.8%	12	Van Buren	0.0%	0
Franklin	0.1%	2	Maury	0.6%	9	Warren	0.6%	8
Gibson	0.6%	9	McMinn	0.2%	3	Washington	2.0%	29
Giles	0.2%	3	McNairy	0.6%	8	Wayne	0.3%	4
Grainger	0.6%	8	Meigs	0.1%	1	Weakley	0.2%	3
Greene	1.1%	16	Monroe	0.2%	3	White	0.7%	10
Grundy	0.0%	0	Montgomery	2.6%	38	Williamson	4.8%	69
Hamblen	0.9%	13	Moore	0.0%	0	Wilson	0.8%	12

Total No. of Mediations: 1460

Updated:	10/7/2016
----------	-----------

Fee Type	%	No. of Mediations
Court Costs	0.3%	4
Court-Ordered Pro Bono	0.5%	7
Pro Bono	5.6%	82
Reduced	3.6%	52
SCR	0.8%	12
Standard	89.2%	1303
Total		1460



Mediators Filing During Quarter

214